

CFWS-2

CHEM-FEED® Wall Mount Duplex Skid System



Features

- > Chemically resistant polyethylene structure
- > Leak free, threadless connections
- > Pressure Relief Valve protects the system from over-pressurization
- > Check Valve protects the user from back-flow
- > Optional Flow Sensor for monitoring chemical flow
- > Included handles for easy installation

Video link: ►



Highlights

PΙ		

PVC Schedule 80 (optional CPVC, PVDF, and CHEM PROLINE®)

Frame material

Polyethylene

Pressure

150 PSI (10.3 bar)

Mounting position

Wall

Compatibility

A1, A2, A3, A4, CD1, C2, C3, CD3

Warranty

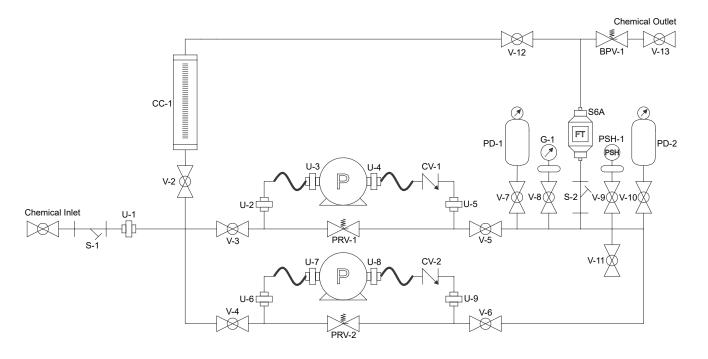
2 Years

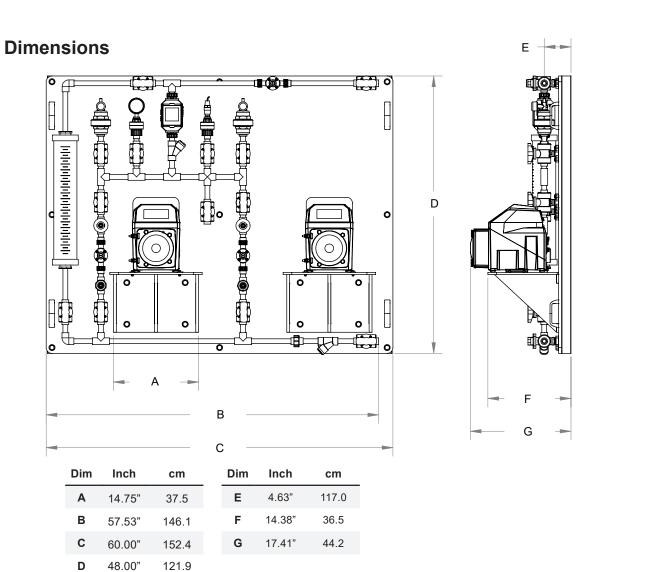


Engineering Specifications

Skid	Chemically resistant polyethylene structure	
	FLEXFLO® A1, A2, A3 or A4 peristaltic pumps	
Pump (sold separately)	CHEM-FEED® CD1, C2, C3 or CD3 diaphragm pumps	
Piping	1/2" PVC Schedule 80 (optional CPVC, PVDF, CHEM PROLINE®)	
Seals	FKM seals (optional EPDM)	
Tubing (T)	Reinforced braided PVC, 200 psi max, meets NSF std. 51. The pump inlet and outlet flexible tubing connections are terminated to half unions and secured to the barbed fitting with stainless steel clamps. (Optional: 1/2" PTFE, 1/4" PE, 1/4" PTFE)	
Tubing Clamps	300 series SS band, 400 series SS screw	
Unions (U)	PVC body, schedule 80 (optional CPVC, PVDF)	
Ball Valves (V)	True unions, PVC body, PTFE shaft bearings and seats (optional CPVC, PVDF)	
Pressure Relief Valve (PRV)	PVC body, PTFE primary diaphragm seal. Non-wetted components: EPDM secondary seal, zinc plated steel spring, stainless steel external hardware, HDPE pressure adjustment screw. Infinite adjustment from 10-150 psi. (optional CPVC, PVDF)	
Calibration Cylinder (CC)	PVC body, PVC end caps, 1/2" PVC pipe outlet vent. Available volumes: 1.6 GPH (100ml), 4 GPH (250ml), 8 GPH (500ml), 16 GPH (1000ml), 32 GPH (2000ml), and 64 GPH (4000mL). (Optional Glass)	
Pulsation Dampener (PD)	CPVC body,10 cubic inch volume (optional PVDF)	
Gauge W/Guard (G)	Gauge: liquid filled stainless steel with blowout plug, bottom mount, 1/4' NPT theads. Available pressure ranges: 0-30 psi, 0-100, psi, 0-200 psi. Guard: PVC body, temperature compensated oil filled. (optional CPVC, PVDF)	
Check Valve (CV)	PVC body. Cracking pressure: 1.0-1.5 psi Maximum working pressure: inlet = 150 psi, back = 100 psi (optional CPVC, PVDF)	
Flow Sensor (S6A)	Available Flow Ranges: 10 - 5,000 ml/min, 100 - 10,000 ml/min	
Y Strainer (S)	PVC body, 1/32" Mesh (optional CPVC, PVDF)	
Pressure Switch (PSH)	316 Stainless Steel	
Back-Pressure Valve (BPV)	PVC body, 0-150 PSI Range (optional CPVC, PVDF)	
Universal Mounting Blocks	PA 12	
Pump Extended Mounting Brackets	316 Stainless Steel	
Skid Mounting Brackets	316 Stainless Steel	
Mounting Hardware	304 Stainless Steel	
Maximum Working Pressure	150 psig (10.3 bar)	
Operating Temperature	14 °F to 115 °F (-10 °C to 46 °C)	
Maximum Overall Dimensions	60" W x 48" H x 17.41" D (152.4W x 121.9H x 44.2D cm)	
Skid Weight	80 lb. (Not including pumps)	
Approximate Shipping Weight	280 lb. (127 kg) (Pumps ship separately)	
Approximate Shipping Dimensions	17" x 50" x 62" (Pumps ship separately)	


Piping and Instrumentation Diagrams





CFWS-2 **Model Number Matrix**

CHEM-FEED® Duplex Wall Skid System Matrix



ISO 9001:2015 **CERTIFIED**

NOTE: When ordering pumps for skids, pump head orientation is standard LEFT facing only.